Hantlee

KATHERINE'S

Landing

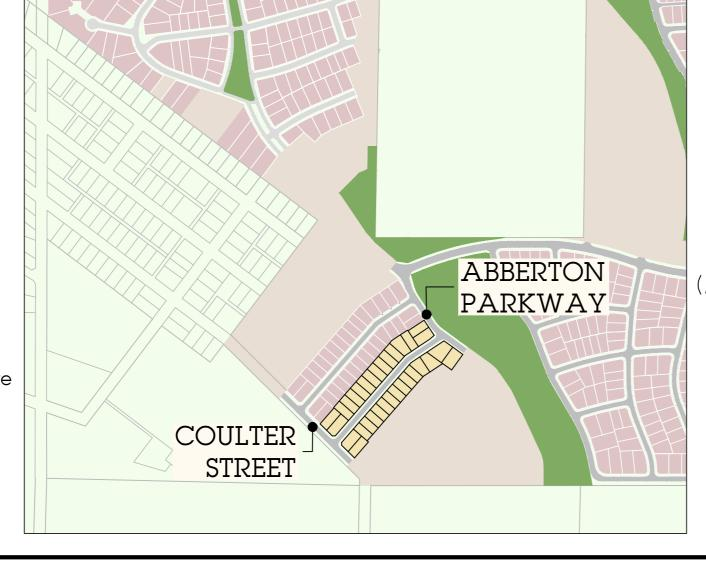


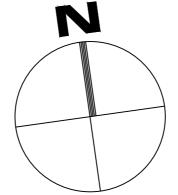
All easements, dimensions and areas are subject to survey. The particulars on this brochure are supplied for information only and should not be taken as a representation in any respect on the part of the vendor or its agent.

SD DM MM BC PD

NOTE: Refer to Stage 36 Disclosure Plan for details on lot levels, retaining walls and services.

VER:11/11/2021






STAGE 36 (PRELIMINARY)

- (P) Primary Frontage
- ((Z) Character Zone
- (APZ) Asset Protection Zone
- (DI) Proposed Easement to Drain Water 1.5m Wide
- (D2) Easement to Drain Water 1.5m Wide (DP1275568)



- Katherines Landing Stage 36
- Future Residential
- Previously Released
- Future Park/Riparian Corridor





20036 STG 36 SALE PLANS (5).dwg Plot Date: 11/11/2021 - 4:14:12 PM